

# 3600 SERIES HEAVY DUTY PUMPS



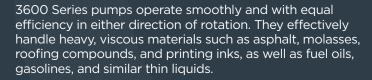
## The Roper Pump Family of Positive Displacement Pumps

		Typical Applications	Primary Features
	3600	<ul> <li>Mix, circulate, and transfer viscous liquids</li> <li>Gasoline, asphalt, molasses</li> <li>Ink, roofing compounds, oils</li> </ul>	<ul> <li>Precise tolerances for maximum efficiency</li> <li>Direct drive or built-on gear reducers</li> <li>Bi-directional rotation*</li> </ul>
	3600 EVO	<ul> <li>Waste oil recycling</li> <li>Resins and paints</li> <li>Asphalt sealcoat, molasses-based liquid feed supplements</li> <li>Condensate and oilfield produced water</li> </ul>	<ul> <li>Extremely wear-resistant pump internals</li> <li>Proprietary ROPLATE™ coated shafts</li> <li>Severe-duty bushing material</li> </ul>
	z	Industrial applications requiring a special mechanical seal	<ul> <li>ANSI Flanges</li> <li>Many parts interchangeable with 3600 Series</li> <li>Direct drive or built-on gear reducers</li> <li>Bi-directional rotation*</li> </ul>
	3800	<ul> <li>Oil fields including light &amp; heavy crude oil</li> <li>Kerosene mixtures, condensates and hot oils</li> </ul>	<ul> <li>Sealed ball bearings</li> <li>Quadruple grease purged lip seals</li> <li>Helical gears for quiet operation</li> <li>Bi-directional rotation*</li> </ul>
	Bulk	<ul> <li>Fuels, solvents, petrochemicals</li> <li>Residual fuel oils, molasses, resins</li> <li>Tankers, barges, process plants, refineries</li> </ul>	<ul> <li>Large ports (6" and 8" available) allow more efficient transfer of fluids</li> <li>Through port design allows for lower inlet and outlet losses</li> </ul>
20	2600	<ul><li> Hydroseeding</li><li> Grouting, seal coating, oil and sand</li><li> Wastewater, waste oil, sludge, slurries</li><li> Brine, paper pulp, fertilizer feeds</li></ul>	<ul> <li>Rubber covered gears</li> <li>Bi-directional rotation*</li> <li>Abrasive applications; up to pea size particles</li> </ul>
6.61	4	<ul><li>Pressure lubrication</li><li>Hydraulic service</li><li>General transfer applications</li></ul>	<ul> <li>Operates at motor speeds</li> <li>Bi-directional rotation*</li> <li>Close coupled capability</li> </ul>
	2835	<ul><li>Roofing compounds</li><li>Molasses</li><li>Feed supplements</li></ul>	<ul> <li>Operates at standard motor speeds</li> <li>Large ports allow easier fluid entry</li> <li>Built-in relief valve</li> </ul>
	>	<ul> <li>Hazardous liquid transfer</li> <li>"Zero leakage" applications due to environmental concerns</li> <li>Chemical and petroleum applications</li> </ul>	<ul> <li>Mag-drive, seal-less design eliminates leakage, seal repair costs, and down time</li> <li>C-face mount eliminates misalignment</li> <li>Bi-directional rotation and self-priming*</li> </ul>
	L.	<ul> <li>Hydraulic power for lifts, machine actuation, fuel burners, and blenders</li> <li>General transfer of oil and petroleum fluids</li> </ul>	<ul> <li>2 inlet ports, 2 outlet ports allow multiple piping arrangements (except F150 - F300)</li> <li>High Pressure Range</li> <li>Maintain pump without pipe removal</li> </ul>
	ROC	<ul><li>Chemical processing</li><li>Pharmaceutical industry</li><li>Injection or transfer of acids &amp; solvents</li></ul>	<ul> <li>Stainless steel construction</li> <li>Bi-directional rotation*</li> <li>Mag-drive, sealless option (X5-03 only)</li> </ul>
	9622	Chemical and transport applications     Corrosive liquid transfer	<ul><li> 316SS Housing</li><li> 17-4 PH SST Gears / Shafts</li><li> Built-in relief valve</li></ul>
The state of the s	S	<ul> <li>Viscous, abrasive and solids-containing liquids</li> <li>Transfer of wastewater sludge, polymers, grouts, paints and adhesives</li> </ul>	<ul> <li>Pulsation free pumping</li> <li>High suction lift capabilities</li> <li>Ideal for shear sensitive liquids</li> <li>XERIC metal stator for tough applications</li> </ul>



## **3600 Series**Heavy Duty Pumps

GENERAL PURPOSE PUMPS FOR MIXING, BLENDING, RECIRCULATING, FIXED AND MOBILE TRANSFER UP TO 468 GPM • UP TO 125 PSI



Pumps can be supplied in several materials of construction, with or without built-in relief valves.

Pumps can be assembled either high-drive or low-drive, and are available with conventional packed box or lapped-face mechanical shaft seal. They can be direct driven or driven through a built-in gear reducer with a wide range of ratios. These pumps operate equally well regardless of the mounting configuration or the direction of rotation.

Ask us about the 3600 EVO pump, which is configured with our proprietary ROPLATE $^{\text{\tiny{TM}}}$  coated shafts, severe-duty bushing material, and leak-free seal options.



#### **MATERIALS OF CONSTRUCTION\***

#### STANDARD FITTED

Housings	Cast Iron
Gears	Cast Iron
Bearings	Bronze
Shafts	Steel

#### **OPTIONAL MATERIALS\*\***

Gears ......Bronze / Stainless Steel / Delrin (Idler only)
Bearings......Iron / Carbon
Shafts ......Stainless Steel

\*The 3600 EVO line offers alternate materials of construction.

\*\*Some of the optional materials may not be available for all sizes.

Delrin\* is a registered trademark of E. I. du Pont de Nemours and Company.

#### **FEATURES**

#### QUIET-RUNNING HELICAL GEARS

- Heat treated cast-iron pumping gears are accurately machined for quiet, efficient operation and long life.
- The pumping gears are keyed to their shafts with a sliding fit and are easily replaced.
- Accurate machining ensures proper meshing and reduces friction and vibration.

#### PRECISION-GROUND SHAFTS

- The steel shafts are induction hardened in the bearing and sealing areas and are precision ground to exacting standards for maximum life.
- Hardened stainless steel shafts available.

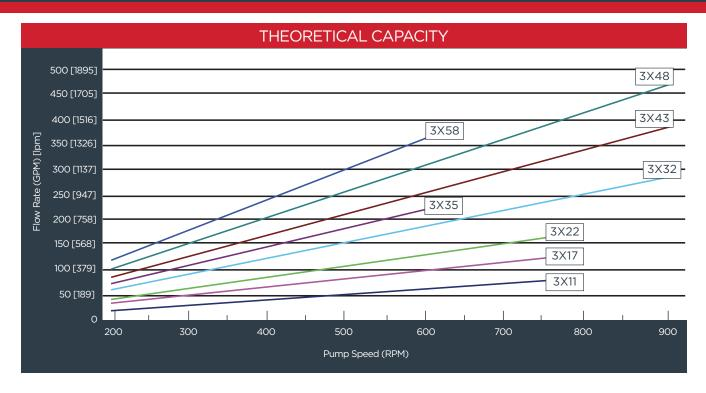
#### LONG-LASTING BEARING SURFACES

- Bearings are special wear-resistant, high-lead bronze. Iron and carbon bearings are available.
- Four heavy duty sleeve bearings provide positive support to pumping gears and ensure long, efficient service.
- Bearing grooves allow circulation of the liquid being pumped for lubrication & control of bearing temperature.
- Outboard drive shaft bearing supports external radial loads and absorbs axial thrust loads.

#### **RUGGED HOUSINGS**

- Standard castings are cast iron.
- Precise manufacturing tolerances provide minimum clearances for maximum pumping efficiency.
- Large, hardened steel dowel pins ensure positive alignment between the faceplate, case, and backplate.

## CAPACITIES & NOMENCLATURE



NOMENCLA	TURE — 361	1 G H B F R V	
7	Dant Laastian	3 - Right Angle Ports	
3	Port Location	4 - Straight Through Ports	
		2 - Triple Lip Seal with Packing Backup	
		5 - Triple Lip Seal	
6	Seal Option	6 - Packing	
		7 - Mechanical Seal	
		8 - Lip Seal with Ball Bearings	
		11 - 11 Gal/100 Rev [41.6 L/100 Rev]	<b>35 - 35 Gal/100 Rev</b> [132.5 L/100 Rev]
11	Size	17 - 17 Gal/100 Rev [64.4 L/100 Rev]	43 - 43 Gal/100 Rev [162.8 L/100 Rev]
	3120	22 - 22 Gal/100 Rev [83.3 L/100 Rev]	48 - 48 Gal/100 Rev [181.7 L/100 Rev]
		32 - 32 Gal/100 Rev [121.1 L/100 Rev]	58 - 58 Gal/100 Rev [219.6 L/100 Rev]
	Н	Pump Head without Outboard Ball Bearing	
	НВ	Tapped Port Case with Outboard Ball Bearing	
	HBF	Flanged Ports with Outboard Bearing	
*uoi	HBFRV	Flanged Ports with Outboard Bearing and Relie	f Valve
Configuration*	HBFBV	Flanged Ports with Outboard Bearing and Bi-Dire	ctional Relief Valve
nfigi	GHBFRV	Flanged Ports with Outboard Bearing, Relief Va	alve, and Gear Reducer
Ŝ	GHBFBV	Flanged Ports with Outboard Bearing, Bi-Directio	nal Relief Valve, and Gear Reducer
	ВН	Tapped Ports, No Outboard Bearing, Mounting	for Hyd. Drive
	BHF	Flanged Ports, No Outboard Bearing, Mounting	for Hyd. Drive
	BHFRV	Flanged Ports, No Outboard Bearing, Mounting	for Hyd. Drive, Relief Valve
	BHFBV	Flanged Ports, No Outboard Bearing, Mounting fo	or Hyd. Drive, Bi-Directional Relief Valve

## KEY COMPONENTS



#### **BEARINGS**

Four heavy-duty sleeve bearings provide positive support to pumping gears and ensure long, efficient service. A special wear-resistant, high-lead bronze bearing is standard on 3600 Series Pumps. For thin non-abrasive liquids we offer optional carbon bearings, as well as iron bearings for abrasive liquids. The bearings are grooved to allow circulation of the liquid being pumped for lubrication & control of bearing temperature.

- Bronze rated to 400°F/204°C.
- Iron rated to 450°F/232°C.
- Standard carbon rated to 320°F/160°C.



## EVO BUSHINGS AND INFUSED SHAFTS

The proprietary EVO bushings and shafts technology allows for greater resistance to general wear or extremely abrasive liquids that tend to wear most pumps out in very short periods. With better lubricating properties than bronze and carbon, and better wear resistance than iron, the EVO setup is perfect for heavy or light liquids with or without abrasives. Always known for our durability, the EVO technology will evolve your maintenance down-time to a minimum.



#### **GFARS**

The helical pumping gears are machined from heat treated cast iron because of its excellent wear resistance.

For chemical pumping applications, the standard gears can be replaced with stainless steel or bronze. An optional Delrin® idler gear can be used for quieter operation when running thin liquids.



#### **SHAFTS**

Standard steel shafts are induction hardened in the bearing and sealing areas, and are precision ground to exacting standards for maximum life. Hardened stainless steel shafts are also available upon request.



#### **HOUSINGS**

Our rugged cast-iron housings are manufactured to precise tolerances, providing minimum clearances for maximum pumping efficiency. Large, hardened steel dowel pins ensure positive alignment between the faceplate, case, and backplate.




#### **GASKETS**

3600 Series Pumps come standard with fiber gaskets (for use up to 212°F/100°C).


For temperature applications up to 450°F/232°C, we offer aluminum and Teflon gaskets.

## PUMP SEALS



#### MECHANICAL SEAL

Mechanical seals are for those applications where product leakage is unacceptable. Under proper conditions, the mechanical seal has a longer service life than the packed box and does not require adjustment. The standard mechanical seal is an elastomeric bellows type seal. A PTFE wedge seal is also available.




#### PACKED BOX

Our standard packing is suited for general purpose applications, and is easily replaced with split ring packing. For optimum performance, the gland must be adjusted to allow slight seepage.

Standard packing is graphite, with several optional packing materials available for applications involving high temperatures or mildly corrosive liquids, or those requiring compatibility with food products.

#### WEDGEE™ SEAL



## TWO-PIECE TEFLON® WEDGE SEAL FITTED TO THE BOTTOM OF THE STUFFING BOX


- Provides close clearance flow restriction at the bottom of the stuffing box.
- Filters out abrasive solids that otherwise would damage the shaft and/or packing.

#### **MIXED MEDIA PACKING SETS**

Self-lubricating packing next to the gland where effective sealing work is done.

Dense and hard intermediate rings transfer force to keep the two-piece wedge seal closed.

## PUMP SEALS CONT.



## OPTIONAL: TRIPLE LIP SEAL WITH PACKING BACKUP


With the addition of the packing backup, users can tighten the packing down if the TLS fails to control a leak until maintenance can be performed.




#### TRIPLE LIP SEAL

Offering the same high degree of sealing reliability as a mechanical seal, triple lip seals are better suited for viscous products that tend to set up while the pump is idle. Mechanical seal faces tend to stick together with high viscosity liquids, such as resins, glues and paints. The lips create an effective barrier to product

leakage, and will move freely upon resumption of pumping a thickening substance. In cases where extreme circumstances can cause catastrophic failure of mechanical seals, the resilient nature of the triple lip seal makes it relatively immune to sudden failure.





#### CARTRIDGE SEAL

Cartridge seals are available in a wide range of material options for sealing faces and elastomers. This diversity in material allows for easy rebuilding and serviceability via repair kits. The 3500C is the standard cartridge seal option. It consists of a Teflon triple lip seal in a 304SS gland, running on a silicon carbide shaft sleeve. A mechanical seal cartridge seal is also available as a 3700C. Pumps can be shipped without the seal to allow for the install of after-market seal brands.

## RELIEF VALVES & JACKETING

#### RELIEF VALVE

In the event of overpressure situations, our adjustable relief valve protects personnel and equipment by returning liquids to the suction side of the pump. Various spring sizes can be specified to handle a wide range of operating conditions.

#### Small 3600 (3611-4722)

Spring "A" pressure range: 20-80PSI Spring "B" pressure range: 81-125PSI

#### Large 3600 (3632-4758)

Spring "A" pressure range: 20-45PSI Spring "B" pressure range: 46-125PSI

Roper Pump's inverted poppet relief valve is designed without close fitting guides that can clog and cause excessive pressures when the valve does not open freely. The valve will provide protection in only one direction of rotation. However it can be positioned easily to either side of the pump to accommodate flow direction.

Standard tempered steel RV spring recommended for temps up to 350°F/177°C Stainless RV spring recommended for temps over 350°F/177°C.



#### BI-DIRECTIONAL RELIEF VALVE

Roper Pump's integral bi-directional pressure relief valve offers reliable protection of your personnel and equipment, regardless of which direction you are pumping. You can reverse flow without disabling pressure relief operability, or compromising operator safety.

Based on our rugged and time proven standard relief valves, this offers you a lighter weight, lower cost alternative compared to externally plumbed relief valves.

Available on 11, 17, 22, 32, 43, & 48 sizes.



#### **JACKETING**

Whether the fluid to be pumped must be heated, cooled, or maintained at a specific temperature, a jacketed Roper pump will handle difficult-to-pump materials such as Bunker C, molasses, asphalt mixes, refined sugars, creosote, printing ink, and other viscous fluids which require temperature control for satisfactory handling.

Roper Pump jacketed pumps provide efficient heat transfer to and from the packing, seal, relief valve, bearing areas, and endplates of the pump. The jackets are suitable for use with steam (up to 350°F/177°C), or liquids (up to 450°F/232°C) such as hot or cold water, heat transfer oil, glycol, etc., as heating or cooling mediums. Jacketing can be configured as faceplate only, backplate only, or both.

Jacketing is not available on 32, 43 and 48 sizes.




## BASE-MOUNTED UNITS


## GEAR RATIOS & CAPACITIES FOR GHB UNITS

I OIL OILD	<u> </u>			
	MOTOR RPM	GEAR RATIO	PUMP RPM	MAX. PERMISSIBLE HP
	1150	4.60:1 3.94:1 3.20:1	250 290 360	5.5 6.5 8.0
11 THROUGH 22	1750	4.60:1 3.94:1 3.20:1	380 445 545	8.5 10.0 10.0
	3450*	4.60:1	750	10.0
	1150	5.66:1 4.88:1 4.26:1	203 235 270	8.5 10.0 11.0
32 THROUGH 58	1750	5.66:1 4.88:1 4.26:1	309 360 410	13.0 15.0 15.0
	3450*	5.66:1	609	15.0

<sup>\*3450</sup> RPM motors are used in handling low viscosity lubricating liquids.



Note: Pump image configured with optional flange short radius elbow.



#### **ROPER GHB GEARBOX**

The versatile GHB gearbox configuration features a built-on gear reduction unit that allows minute adjustments for various driver shaft heights.

This feature makes alignment to the motor shaft very simple. The carefully selected ratios convert standard motor speeds to ranges suitable for most pumping applications.



#### INDUSTRIAL STANDARD

Using an industrial standard gearbox offers virtually unlimited gear ratio options, including the ability to easily change pump speeds by simply changing the gearbox.

Roper Pump offers extensive expertise in spacing, mounting and aligning the complete drive package of motor, gearbox and pump.

## GEAR REDUCTION (GHB UNIT)

#### **Performance Charts**

Performance figures show maximum horsepower requirements for minimum rated gallons per minute at the various speeds, viscosities and pressures. The charts are intended as a guide for conditions at the pump. In determining the proper conditions of operation for the pump, many factors must be considered

including inlet conditions, liquid characteristics, and temperature. If there is any question concerning these charts or the recommended operating conditions, please consult your Roper distributor, district representative, or the home office.

SIZE		RPM		250	RPM			290 I	RPM						
Pump	PSI [bar]	SSU	30	100	1000	10,000	30	100	1000	10,000	30	100	1000	10,000	30
	25 [1.7]	GPM [lpm] HP [kw]	<b>25</b> [95] . <b>7</b> [.52]	26 [98] .7 [.52]	<b>27</b> [102] .9 [.57]	27 [102] 1.3 [.97]	29 [110] .9 [.67]	30 [114] .9 [.67]	31 [117] 1.2 [.89]	31 [117] 1.5 [1.12]	<b>37</b> [140] 1.1 [.82]	38 [144] 1.1 [.82]	39 [148] 1.4 [1.04]	39 [148] 2.2 [1.64]	40 [151] 1.1 [.82]
11	50 [3.4]	GPM [lpm] HP [kw]	23 [87] 1.1 [.82]	25 [95] 1.1 [.82]	27 [102] 1.3 [.97]	27 [102] 1.7 [1.27]	27 [102] 1.3 [.97]	29 [110] 1.3 [.97]	31 [117] 1.5 [1.12]	31 [117] 1.9 [1.42]	35 [132] 1.7 [1.27]	37 [140] 1.7 [1.27]	39 [148] 2.0 [1.49]	39 [148] 2.8 [2.09]	38 [144] 1.7 [1.27]
11	100 [6.9]	GPM [lpm] HP [kw]		23 [87] 1.9 [1.42]	26 [98] 2.1 [1.57]	27 [102] 2.5 [1.86]		27 [102] 2.2 [1.64]	30 [114] 2.4 [1.79]	31 [117] 3.0 [2.24]		<b>35</b> [132] <b>2.8</b> [2.09]	38 [144] 3.1 [2.31]	<b>39</b> [148] <b>3.9</b> [2.91]	33 [125] 2.9 [2.16]
	125 [8.6]	GPM [lpm] HP [kw]		22 [83] 2.2 [1.64]	26 [98] 2.4 [1.79]	27 [102] 2.8 [2.09]		26 [98] 2.7 [2.01]	30 [114] 2.9 [2.16]	31 [117] 3.5 [2.61]		<b>34</b> [129] <b>3.3</b> [2.46]	38 [144] 3.6 [2.68]	39 [148] 4.4 [3.28]	
	25 [1. <b>7</b> ]	GPM [lpm] HP [kw]	38 [144] .8 [.6]	40 [151] .8 [.6]	41 [155] 1.1 [.82]	42 [159] 1.8 [1.34]	45 [170] 1.0 [.75]	47 [178] 1.0 [.75]	48 [182] 1.3 [.97]	49 [185] 2.2 [1.64]	57 [216] 1.2 [.89]	59 [223] 1.2 [.89]	60 [227] 1.8 [1.34]	61 [231] 3.0 [2.24]	60 [227] 1.3 [.97]
17	50 [3.4]	GPM [lpm] HP [kw]	33 [125] 1.4 [1.04]	38 [144] 1.4 [1.04]	41 [155] 1.7 [1.27]	42 [159] 2.4 [1.79]	40 [151] 1.6 [1.19]	45 [170] 1.6 [1.19]	48 [182] 1.9 [1.42]	49 [185] 2.8 [2.09]	52 [197] 2.1 [1.57]	<b>57</b> [216] <b>2.1</b> [1.57]	60 [227] 2.7 [2.01]	61 [231] 3.9 [2.91]	55 [208] 2.3 [1.72]
17	100 [6.9]	GPM [lpm] HP [kw]		<b>34</b> [129] <b>2.5</b> [1.86]	40 [151] 2.9 [2.16]	41 [155] 3.6 [2.68]		41 [155] 3.0 [2.24]	<b>47</b> [178] <b>3.3</b> [2.46]	48 [182] 4.2 [3.13]	49 [185] 3.8 [2.83]	<b>53</b> [201] <b>3.8</b> [2.83]	59 [223] 4.4 [3.28]	60 [227] 5.6 [4.18]	52 [197] 4.2 [3.13]
	125 [8.6]	GPM [lpm] HP [kw]			<b>39</b> [148] <b>3.4</b> [2.54]	41 [155] 4.1 [3.06]			46 [174] 4.0 [2.98]	48 [182] 4.9 [3.65]	49 [185] 4.6 [3.43]	<b>51</b> [193] <b>4.6</b> [3.43]	58 [220] 5.2 [3.88]	60 [227] 6.4 [4.77]	52 [197] 5.0 [3.73]
	25 [1.7]	GPM [lpm] HP [kw]	<b>52</b> [197] 1.1 [.82]	53 [201] 1.1 [.82]	55 [208] 1.4 [1.04]	55 [208] 1.9 [1.42]	60 [227] 1.3 [.97]	61 [231] 1.3 [.97]	63 [238] 1.7 [1.27]	63 [238] 2.5 [1.86]	76 [288] 2.0 [1.49]	77 [291] 2.0 [1.49]	<b>79</b> [299] <b>2.6</b> [1.94]	<b>79</b> [299] <b>3.9</b> [2.91]	80 [303] 2.2 [1.64]
22	50 [3.4]	GPM [lpm] HP [kw]	52 [197] 2.0 [1.49]	52 [197] 2.0 [1.49]	54 [204] 2.3 [1.72]	<b>55</b> [208] <b>2.8</b> [2.09]	58 [220] 2.3 [1.72]	60 [227] 2.3 [1.72]	62 [235] 2.6 [1.94]	63 [238] 3.4 [2.54]	<b>74</b> [280] <b>3.1</b> [2.31]	<b>76</b> [288] <b>3.1</b> [2.31]	78 [295] 3.7 [2.76]	<b>79</b> [299] <b>5.0</b> [3.73]	<b>78</b> [295] <b>3.3</b> [2.46]
22	100 [6.9]	GPM [lpm] HP [kw]	44 [167] 3.5 [2.61]	50 [189] 3.5 [2.61]	<b>53</b> [201] <b>3.8</b> [2.83]	<b>55</b> [208] <b>4.3</b> [3.21]	52 [197] 4.2 [3.13]	58 [220] 4.2 [3.13]	61 [231] 4.5 [3.36]	<b>63</b> [238] <b>5.3</b> [3.95]	68 [257] 5.4 [4.03]	<b>74</b> [280] <b>5.4</b> [4.03]	77 [291] 6.0 [4.47]	<b>79</b> [299] <b>7.3</b> [5.44]	<b>72</b> [273] <b>5.7</b> [4.25]
	125 [8.6]	GPM [lpm] HP [kw]		<b>49</b> [185] <b>4.2</b> [3.13]	<b>53</b> [201] <b>4.5</b> [3.36]	<b>55</b> [208] <b>5.0</b> [3.73]	50 [189] 5.2 [3.88]	<b>57</b> [216] <b>5.2</b> [3.88]	<b>61</b> [231] <b>5.5</b> [4.1]	<b>63</b> [238] <b>6.3</b> [4.7]	66 [250] 6.5 [4.85]	<b>73</b> [276] <b>6.5</b> [4.85]	<b>77</b> [291] <b>7.1</b> [5.29]	<b>79</b> [299] <b>8.4</b> [6.26]	70 [265] 6.9 [5.15]

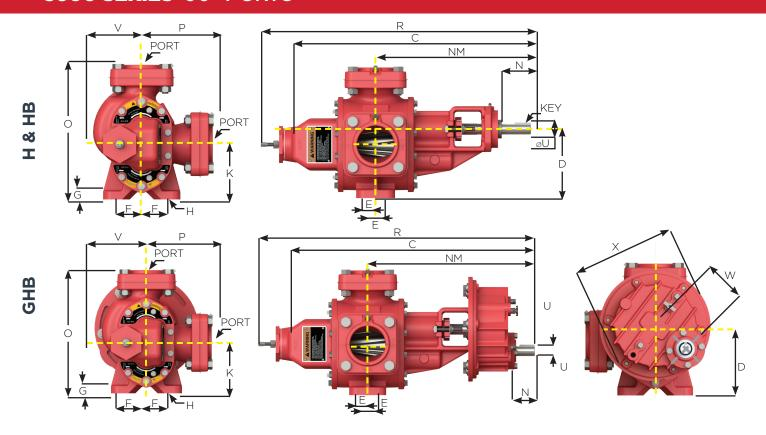
SIZE		RPM		203	RPM			235 I	RPM			270 RPM				
Pump	PSI [bar]	SSU	30	100	1000	10,000	30	100	1000	10,000	30	100	1000	10,000	30	
	25 [1. <b>7</b> ]	GPM [lpm] HP [kw]	54 [204] 1 [.75]	57 [216] 1.2 [.89]	61 [231] 1.4 [1.04]	65 [246] 1.8 [1.34]	<b>64</b> [242] <b>1.3</b> [9.7]	67 [254] 1.5 [1.12]	<b>71</b> [269] <b>1.8</b> [1.34]	<b>75</b> [284] <b>2.3</b> [1.72]	<b>75</b> [284] <b>1.7</b> [1.27]	<b>78</b> [295] <b>1.9</b> [1.42]	<b>82</b> [310] <b>2.5</b> [1.86]	<b>86</b> [326] <b>3</b> [2.24]	88 [333] 2.1 [1.57]	
32	50 [3.4]	GPM [lpm] HP [kw]	41 [155] 2 [1.49]	47 [178] 2.2 [1.64]	55 [208] 2.4 [1.79]	59 [223] 2.8 [2.09]	51 [193] 2.3 [1.72]	57 [216] 2.5 [1.86]	66 [250] 2.8 [2.09]	70 [265] 3.3 [2.46]	<b>62</b> [235] <b>3</b> [2.24]	68 [257] <b>3.2</b> [2.39]	<b>77</b> [291] <b>3.8</b> [2.83]	81 [307] 4.3 [3.21]	75 [284] 3.5 [2.61]	
32	100 [6.9]	GPM [lpm] HP [kw]			44 [167] 4.4 [3.26]	<b>52</b> [197] <b>4.8</b> [3.56]			<b>54</b> [204] <b>5.1</b> [3.8]	<b>62</b> [235] <b>5.6</b> [4.18]		<b>47</b> [178] 5.9 [4.4]	<b>65</b> [246] <b>6.5</b> [4.85]	<b>73</b> [276] <b>7</b> [5.22]		
	125 [8.6]	GPM [lpm] HP [kw]				49 [185] 5.8 [4.33]			46 [174] 6.6 [4.92]	<b>59</b> [223] <b>7.1</b> [5.29]			<b>57</b> [216] <b>8</b> [5.97]	70 [265] 8.5 [6.34]		
	25 [1. <b>7</b> ]	GPM [lpm] HP [kw]	71 [269] 2.6 [1.94]	<b>72</b> [273] 2.6 [1.94]	73 [276] 2.8 [2.09]	75 [284] 4.3 [3.21]	83 [314] 3.1 [2.31]	<b>84</b> [318] <b>3.1</b> [2.31]	<b>85</b> [322] <b>3.3</b> [2.46]	87 [329] 5.2 [3.88]	96 [363] 3.7 [2.76]	97 [367] 3.7 [2.76]	98 [371] 3.9 [2.91]	100 [379] 6.2 [4.62]	110 [416] 4.4 [3.28]	
35	50 [3.4]	GPM [lpm] HP [kw]	67 [254] 3.7 [2.76]	69 [261] 3.7 [2.76]	71 [269] 3.9 [2.91]	<b>73</b> [276] <b>5.4</b> [4.03]	<b>79</b> [299] <b>4.4</b> [3.28]	81 [307] 4.4 [3.28]	<b>83</b> [314] <b>4.6</b> [3.43]	<b>85</b> [322] <b>6.5</b> [4.85]	92 [348] 5.1 [3.8]	94 [356] 5.1 [3.8]	<b>96</b> [363] <b>5.3</b> [3.95]	98 [371] 7.6 [5.97]	106 [401] 6 [4.47]	
33	100 [6.9]	GPM [lpm] HP [kw]		61 [231] 5.8 [4.33]	68 [257] 6 [4.47]	<b>71</b> [269] <b>7.5</b> [5.59]		73 [276] 6.8 [5.07]	<b>80</b> [303] <b>7</b> [5.22]	83 [314] 8.9 [6.64]	<b>82</b> [310] <b>8</b> [5.97]	<b>86</b> [326] <b>8</b> [5.97]	93 [352] 8.2 [6.11]	96 [363] 10.5 [7.83]	96 [363] 9.4 [7.01]	
	125 [8.6]	GPM [lpm] HP [kw]			<b>65</b> [246] <b>7.2</b> [5.37]	<b>70</b> [265] <b>8.7</b> [6.49]			<b>77</b> [291] <b>8.3</b> [6.19]	82 [310] 10.2 [7.61]		<b>83</b> [314] <b>9.5</b> [7.08]	90 [341] 9.7 [7.23]	<b>95</b> [360] <b>12.0</b> [8.95]		
	25 [1. <b>7</b> ]	GPM [lpm] HP [kw]	76 [288] 1.8 [1.34]	<b>79</b> [299] <b>2</b> [1.49]	83 [314] 2.3 [1.72]	<b>85</b> [322] <b>3</b> [2.24]	90 [341] 2 [1.49]	93 [352] 2.3 [1.72]	<b>97</b> [367] <b>2.8</b> [2.09]	<b>99</b> [375] <b>3</b> [2.24]	105 [397] 2.4 [1.79]	108 [409] 2.9 [2.16]	112 [424] 3.3 [2.46]	114 [432] 3.7 [2.78]	<b>122</b> [462] <b>3</b> [2.24]	
43	50 [3.4]	GPM [lpm] HP [kw]	62 [235] 2.5 [1.86]	68 [257] 2.7 [2.01]	<b>77</b> [291] <b>3</b> [2.24]	<b>81</b> [307] <b>3.7</b> [2.76]	<b>76</b> [288] <b>3.2</b> [2.39]	82 [310] 3.5 [2.61]	<b>91</b> [344] <b>4</b> [2.98]	95 [360] 4.2 [3.13]	<b>91</b> [344] <b>4</b> [2.98]	<b>97</b> [367] <b>4.5</b> [3.36]	106 [401] 4.9 [3.65]	110 [416] 5.3 [3.95]	108 [409] 5 [3.73]	
43	100 [6.9]	GPM [lpm] HP [kw]			62 [235] 5.5 [4.1]	<b>72</b> [273] <b>6.2</b> [4.62]			<b>76</b> [288] <b>7</b> [5.22]	<b>86</b> [326] <b>7.2</b> [5.37]		<b>73</b> [276] <b>8</b> [5.97]	91 [344] 8.4 [6.26]	101 [382] 8.8 [6.56]		
	125 [8.6]	GPM [lpm] HP [kw]			56 [212] 6.6 [4.92]	69 [261] 7.3 [5.44]			70 [265] 8.5 [6.34]	<b>83</b> [314] <b>8.7</b> [6.49]			85 [322] 9.5 [7.08]	98 [371] 9.9 [7.38]		
	25 [1. <b>7</b> ]	GPM [lpm] HP [kw]	94 [356] 2.5 [1.86]	<b>97</b> [367] <b>2.8</b> [2.09]	<b>101</b> [382] <b>3.2</b> [2.39]	103 [390] 3.8 [2.83]	111 [420] 3 [2.24]	114 [432] 3.4 [2.54]	118 [447] 3.9 [2.91]	120 [454] 4.6 [3.43]	129 [488] 3.7 [2.76]	132 [500] 3.9 [2.91]	136 [515] 4.7 [3.5]	138 [522] 5.7 [4.25]	149 [564] 4.4 [3.28]	
48	50 [3.4]	GPM [lpm] HP [kw]			93 [352] 4.7 [3.5]	<b>99</b> [375] <b>5.3</b> [3.95]		103 [390] 5.1 [3.8]	110 [416] 5.6 [4.18]	116 [439] 6.3 [4.7]		121 [458] 5.9 [4.4]	128 [485] 6.7 [5.0]	134 [507] 7.7 [5.74]	133 [503] 6.8 [5.07]	
40	100 [6.9]	GPM [lpm] HP [kw]				<b>88</b> [333] <b>8.5</b> [6.34]				105 [397] 10 [7.46]				123 [466] 11.1 [8.28]		
	125 [8.6]	GPM [lpm] HP [kw]								101 [382] 11.7 [8.72]				119 [450] 14 [10.44]		
	25 [1. <b>7</b> ]	GPM [lpm] HP [kw]	116 [439] 2.7 [2.01]	119 [450] 2.7 [2.01]	121 [458] 2.8 [2.09]	123 [466] 4.8 [3.58]	136 [515] 4.3 [3.21]	139 [526] 4.3 [3.21]	141 [534] 4.6 [3.43]	<b>143</b> [541] <b>7</b> [5.22]	<b>157</b> [594] <b>5</b> [3.73]	<b>160</b> [606] <b>5</b> [3.73]	162 [613] 5.5 [4.1]	164 [621] 9.8 [7.31]	181 [685] 6 [4.47]	
58	50 [3.4]	GPM [lpm] HP [kw]	106 [401] 5.6 [4.18]	114 [432] 5.6 [4.18]	120 [454] 5.7 [4.25]	122 [462] 7.7 [5.74]	126 [477] 6.3 [4.7]	134 [507] 6.3 [4.7]	140 [530] 6.6 [4.92]	142 [538] 9 [6.71]	147 [556] 7.3 [5.44]	<b>155</b> [587] <b>7.3</b> [5.44]	161 [609] 7.8 [5.82]	163 [617] 12.1 [9.02]	171 [647] 8.7 [6.49]	
30	100 [6.9]	GPM [lpm] HP [kw]			117 [443] 9.4 [7.01]	121 [458] 11.4 [8.5]			137 [519] 11 [8.2]	141 [534] 13.4 [9.99]			158 [598] 12.6 [9.4]	162 [613] 16.9 [12.6]		
	125 [8.6]	GPM [lpm] HP [kw]			115 [435] 11.1 [8.28]	120 [454] 13.1 [9.77]			135 [511] 13 [9.69]	140 [530] 15.4 [11.48]			156 [591] 15.1 [11.26]	161 [609] 19.4 [14.47]		

## GEAR REDUCTION (GHB UNIT)

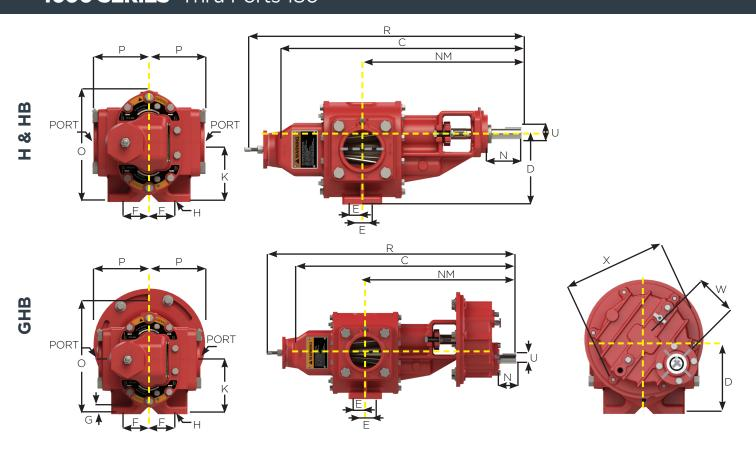
	380 RPM			445 (	RPM			545	RPM			750	RPM		SIZE
100	1000	10,000	30	100	1000	10,000	30	100	1000	10,000	30	100	1000	10,000	Pump
41 [155] 1.1 [.82]	42 [159] 1.5 [1.12]	42 [159] 2.3 [1.72]	47 [178] 1.4 [1.04]	48 [181] 1.4 [1.04]	49 [185] 2.0 [1.49]		58 [220] 1.9 [1.42]	59 [223] 1.9 [1.42]	60 [227] 2.7 [2.01]		80 [303] 2.8 [2.09]	81 [307] 2.8 [2.09]	82 [310] 3.8 [2.83]		
40 [151] 1.7 [1.27]	42 [159] 2.1 [1.57]	<b>42</b> [159] <b>2.9</b> [2.16]	45 [170] 2.1 [1.57]	47 [178] 2.1 [1.57]	49 [185] 2.6 [1.94]		56 [212] 2.7 [2.01]	58 [223] 2.7 [2.01]	60 [227] 3.5 [2.61]		<b>78</b> [295] <b>3.9</b> [2.91]	80 [303] 3.9 [2.91]	82 [310] 4.9 [3.65]		11
38 [144] 2.9 [2.16]	<b>41</b> [155] <b>3.3</b> [2.46]	<b>42</b> [159] <b>4.1</b> [3.06]	40 [151] 3.5 [2.61]	<b>45</b> [170] <b>3.5</b> [2.61]	48 [182] 4.0 [2.98]		51 [193] 4.4 [3.28]	56 [212] 4.4 [3.28]	59 [223] 5.2 [3.88]		73 [276] 6.3 [4.7]	78 [295] 6.3 [4.7]	81 [307] 7.3 [5.44]		11
<b>37</b> [140] <b>3.5</b> [2.61]	41 [155] 3.9 [2.91]	42 [159] 4.7 [3.5]		44 [167] 4.2 [3.13]	48 [182] 4.7 [3.5]		48 [181] 5.4 [4.03]	<b>55</b> [208] <b>5.4</b> [4.03]	<b>59</b> [223] <b>6.2</b> [4.62]		70 [265] 7.5 [5.59]	<b>77</b> [291] <b>7.5</b> [5.59]	81 [307] 8.5 [6.34]		_
62 [235] 1.3 [.97]	63 [238] 1.9 [1.42]	64 [242] 3.3 [2.46]	<b>7</b> 1 [269] <b>1.7</b> [1.27]	<b>73</b> [276] <b>1.7</b> [1.27]	<b>74</b> [280] <b>2.5</b> [1.86]		88 [333] 2.3 [1.72]	90 [341] 2.3 [1.72]	91 [344] 3.6 [2.68]		123 [466] 3.5 [2.61]	125 [473] 3.5 [2.61]	126 [477] 6.0 [4.47]		
60 [227] 2.3 [1.72]	63 [238] 2.9 [2.16]	64 [242] 4.3 [3.21]	66 [250] 2.9 [2.16]	71 [269] 2.9 [2.16]	<b>74</b> [280] <b>3.7</b> [2.76]		83 [314] 3.6 [2.68]	88 [333] 3.6 [2.68]	91 [344] 4.9 [3.65]		118 [447] 5.4 [4.03]	123 [466] 5.4 [4.03]	126 [477] 7.9 [5.89]		4-7
56 [212] 4.2 [3.13]	<b>62</b> [235] <b>4.8</b> [3.58]	<b>63</b> [238] <b>6.2</b> [4.62]	63 [238] 5.0 [3.73]	67 [254] 5.0 [3.73]	<b>73</b> [276] <b>5.8</b> [4.33]		80 [303] 6.3 [4.7]	<b>84</b> [318] <b>6.3</b> [4.7]	90 [341] 7.6 [5.67]		115 [435] 9.0 [6.71]	119 [450] 9.0 [6.71]	125 [473] 11.5 [8.58]		17
54 [204] 5.0 [3.73]	61 [231] 5.6 [4.18]	63 [238] 7.0 [5.22]	63 [238] 6.0 [4.47]	65 [246] 6.0 [4.47]	<b>72</b> [273] 6.8 [5.07]		80 [303] 7.5 [5.59]	<b>82</b> [310] <b>7.5</b> [5.59]	89 [337] 8.8 [6.56]		115 [435] 10.8 [8.05]	117 [443] 10.8 [8.05]	124 [469] 13.3 [9.92]		
81 [307] 2.2 [1.64]	83 [314] 3.0 [2.24]	83 [314] 4.3 [3.21]	94 [356] 2.7 [2.01]	95 [360] 2.7 [2.01]	97 [367] 3.5 [2.61]		116 [439] 3.2 [2.39]	117 [443] 3.2 [2.39]	119 [450] 4.4 [3.28]		162 [613] 5.1 [3.8]	163 [617] 5.1 [3.8]	165 [625] 7.2 [5.37]		
80 [303] 3.3 [2.46]	<b>82</b> [310] <b>4.1</b> [3.06]	<b>83</b> [314] <b>5.4</b> [4.03]	92 [348] 4.1 [3.06]	94 [356] 4.1 [3.06]	96 [363] 4.9 [3.65]		114 [432] 4.8 [3.58]	116 [439] 4.8 [3.58]	118 [447] 6.0 [4.47]		161 [609] 7.3 [5.44]	162 [613] 7.3 [5.44]	164 [621] 9.4 [7.01]		00
78 [295] 5.7 [4.25]	81 [307] 6.5 [4.85]	83 [314] 7.8 [5.82]	86 [326] 6.8 [5.07]	92 [348] 6.8 [5.07]	95 [360] 7.6 [5.67]		108 [409] 8.2 [6.11]	114 [432] 8.2 [6.11]	117 [443] 9.4 [7.01]		154 [583] 12.0 [8.95]	160 [606] 12.0 [8.95]	163 [617] 14.1 [10.51]		22
77 [291] 6.9 [5.15]	81 [307] 7.7 [5.74]	83 [314] 9.0 [6.71]	<b>84</b> [318] <b>8.3</b> [6.19]	91 [344] 8.3 [6.19]	<b>95</b> [360] <b>9.1</b> [6.79]		106 [401] 10.2 [7.61]	113 [428] 10.2 [7.61]	117 [443] 11.4 [8.5]		152 [575] 14.7 [10.96]	159 [602] 14.7 [10.96]	163 [617] 16.8 [12.53]		

SIZE		RPM	609			RPM	410 (			RPM	360			309 RPM	
Pump	10,000	1000	100	30	10,000	1000	100	30	10,000	1000	100	30	10,000	1000	100
	195 [738] 10 [7.46]	<b>191</b> [723] <b>8</b> [5.97]	187 [708] 6.7 [5.0]	184 [697] 6 [4.47]	131 [496] 5.2 [3.88]	127 [481] 4.3 [3.21]	123 [466] 3.7 [2.76]	120 [454] 3.5 [2.61]	115 [435] 4.3 [3.21]	111 [420] <b>3.6</b> [2.68]	107 [405] 3 [2.24]	104 [394] 2.8 [2.09]	99 [375] 3.4 [2.54]	95 [360] 2.8 [2.09]	91 [344] 2.3 [1.72]
70	189 [715] 13 [9.69]	185 [700] 11 [8.2]	177 [670] 9.7 [7.23]	171 [647] 9 [6.71]	126 [477] 7.2 [5.37]	122 [462] 6.3 [4.7]	113 [428] 5.7 [4.25]	107 [405] 5.5 [4.1]	110 [416] 6 [4.47]	106 [401] 5.3 [3.95]	97 [367] 4.7 [3.5]	91 [344] 4.5 [3.36]	93 [352] 4.8 [3.58]	89 [337] 4.2 [3.13]	81 [307] 3.7 [2.76]
32	182 [689] 18.5 [13.8]	174 [659] 16.5 [12.3]	156 [590] 15.2 [11.33]	145 [549] 14.5 [10.81]	118 [447] 11.2 [8.35]	110 [416] 10.3 [7.68]	92 [348] 9.7 [7.23]	81 [307] 9.5 [7.08]	102 [386] 9 [6.71]	<b>94</b> [356] <b>8.3</b> [6.19]	<b>76</b> [288] <b>7.7</b> [5.74]	<b>65</b> [246] <b>7.5</b> [5.59]	86 [326] 7.8 [5.82]	<b>78</b> [295] <b>7.2</b> [5.37]	60 [227] 6.7 [5.0]
	179 [678] 21.1 [15.73]	166 [628] 19.1 [14.24]	145 [549] 17.8 [13.27]		115 [435] 13 [9.69]	102 [386] 12.1 [9.02]	81 [307] 11.5 [8.58]		99 [375] 10.7 [7.98]	86 [326] 10 [7.46]	65 [246] 9.4 [7.01]	<b>45</b> [170] <b>9.2</b> [6.86]	83 [314] 9.3 [6.94]	70 [265] 8.7 [6.49]	
		223 [844] 11.9 [8.87]	222 [840] 10.9 [8.13]	221 [837] 10.9 [8.13]		150 [568] 6.7 [5.0]	149 [564] 2.6 [4.62]	148 [560] 6.2 [4.62]	133 [503] 9.4 [7.01]	131 [496] 5.7 [4.25]	130 [492] 5.3 [3.95]	129 [488] 5.3 [3.95]	114 [432] 7.5 [5.59]	112 [424] 4.6 [3.43]	111 [420] 4.4 [3.28]
35		221 [837] 15.2 [11.33]	219 [829] 14.2 [10.59]	217 [821] 14.2 [10.59]		148 [560] 8.9 [6.64]	146 [553] 8.4 [6.26]	144 [545] 8.4 [6.26]	131 [496] 11.2 [8.35]	129 [488] 7.5 [5.99]	127 [481] 7.1 [5.29]	125 [473] 7.1 [5.29]	112 [424] 9.1 [6.79]	110 [416] 6.2 [4.62]	108 [409] 6 [4.47]
33		218 [825] 21.8 [16.26]				145 [549] 13.4 [9.99]			129 [488] 15.1 [11.26]	126 [477] 11.4 [8.5]			110 [416] 12.5 [9.32]	107 [405] 9.6 [7.16]	100 [379] 9.4 [7.01]
		215 [814] 25.2 [18.79]				142 [538] 15.6 [11.63]			128 [485] 17.1 [12.75]	123 [466] 13.4 [9.99]			109 [413] 14.1 [10.51]	104 [394] 11.2 [8.35]	
	260 [984] 14 [10.44]	<b>257</b> [973] 11 [8.2]	<b>254</b> [961] <b>9</b> [6.71]	251 [950] 8.2 [6.11]	<b>174</b> [659] <b>7</b> [5.22]	172 [651] 5.7 [4.25]	168 [636] 4.9 [3.65]	165 [625] 4.4 [3.28]	153 [579] 5.6 [4.18]	150 [568] 4.7 [3.5]	147 [556] 3.9 [2.91]	144 [545] 3.7 [2.76]	131 [496] 4.4 [3.28]	128 [485] 3.7 [2.76]	125 [473] 3.2 [2.39]
47	256 [969] 17.8 [13.27]	252 [954] 14.8 [11.04]	243 [920] 12.8 [9.54]	237 [897] 12 [8.95]	170 [644] 9.7 [7.23]	166 [628] 8.4 [6.26]	156 [594] 7.6 [5.67]	<b>151</b> [572] <b>7.1</b> [5.29]	149 [564] 7.7 [5.74]	145 [549] 6.8 [5.07]	136 [515] 6 [4.47]	130 [492] 5.8 [4.33]	127 [481] 6.4 [4.77]	123 [466] 5.7 [4.25]	114 [432] 5.2 [3.88]
43	247 [935] 25.2 [18.79]	237 [897] 22.2 [16.55]	219 [829] 20.2 [15.08]	202 [765] 19.4 [14.47]	161 [609] 14.8 [11.04]	151 [572] 13.5 [10.07]	133 [503] 12.7 [9.47]	116 [439] 12.2 [9.1]	140 [530] 12.5 [9.32]	130 [492] 11.6 [8.65]	112 [424] 10.8 [8.05]	95 [360] 10.6 [7.9]	118 [447] 10.4 [7.76]	108 [409] 9.7 [7.23]	90 [341] 9.2 [6.86]
	244 [924] 29 [21.63]	231 [874] 26 [19.39]	204 [772] 24 [17.9]	162 [613] 23.2 [17.3]	158 [598] 17.5 [13.05]	145 [549] 16.2 [12.08]	118 [447] 15.4 [11.48]		137 [519] 15 [11.19]	124 [469] 14.1 [10.51]	97 [367] 13.3 [9.92]	55 [208] 13.1 [9.77]	115 [435] 11.9 [8.87]	102 [386] 11.2 [8.35]	
	314 [1189] 19.7 [14.69]	312 [1181] 16.8 [12.53]	308 [1166] 12 [8.95]	305 [1155] 10.9 [8.13]	211 [799] 10.3 [7.68]	209 [791] 8.4 [6.26]	205 [776] 6.8 [5.07]	202 [765] 6.3 [4.7]	185 [700] 8.5 [6.34]	<b>183</b> [693] <b>7</b> [5.22]	179 [678] 5.9 [4.4]	176 [666] 5.4 [4.03]	158 [598] 6.9 [5.15]	156 [591] 5.7 [4.25]	152 [575] 4.7 [3.5]
40	310 [1173] 24.2 [18.05]	304 [1151] 19.3 [14.39]	297 [1124] 16.5 [12.3]	209 [791] 15.4 [11.48]	207 [784] 13.5 [10.07]	201 [761] 11.6 [8.65]	194 [734] 10 [7.46]	186 [704] 9.5 [7.08]	181 [685] 11.1 [8.28]	175 [662] 9.6 [7.16]	168 [636] 8.5 [6.34]	160 [606] 8.0 [5.97]	154 [583] 9.3 [6.94]	148 [560] 8.1 [6.04]	141 [534] 7.1 [5.29]
48	299 [1132] 33.3 [24.83]	288 [1090] 28.4 [21.18]	266 [1007] 25.6 [19.26]		196 [742] 19.6 [14.62]	185 [700] 17.7 [13.2]			170 [644] 16.6 [12.38]	159 [602] 15.1 [11.26]			143 [541] 13.9 [10.37]	132 [500] 12.7 [9.47]	
	295 [1117] 37.3 [27.81]	279 [1056] 32.9 [24.53]			192 [727] 22.7 [16.93]	176 [666] 20.8 [15.51]			166 [628] 19.2 [14.32]				139 [526] 16.2 [12.08]		
		369 [1397] 18.8 [14.02]			250 [946] 18 [13.42]	248 [939] 10.2 [7.61]	246 [931] 8.4 [6.26]	243 [920] 8.3 [6.19]	219 [829] 13.5 [10.7]	217 [821] 8.2 [6.11]	<b>215</b> [814] <b>7.1</b> [5.29]	212 [803] 6.3 [4.7]	188 [712] 11 [8.2]	186 [704] 6.7 [5.0]	184 [697] 6 [4.47]
FO		368 [1393] 24.3 [18.12]			249 [943] 21.6 [16.11]	247 [935] 13.8 [10.29]	<b>241</b> [912] <b>12</b> [8.95]	233 [882] 11.9 [8.87]	218 [825] 16.8 [12.53]	216 [818] 11.5 [8.58]	210 [795] 10.4 [7.76]	202 [765] 10.1 [7.53]	187 [708] 13.7 [10.22]	185 [700] 9.4 [7.01]	179 [678] 8.7 [6.49]
58		<b>365</b> [1382] <b>35</b> [26.1]			248 [939] 28.8 [21.48]	244 [924] 21 [15.66]			217 [821] 23.1 [17.23]	213 [806] 17.8 [13.27]			186 [704] 19.2 [14.32]	182 [689] 14.9 [11.11]	
	·	363 [1374] 40.5 [30.2]			247 [935] 32.5 [24.24]	242 [916] 24.7 [18.42]			216 [818] 26.3 [19.61]	<b>211</b> [799] <b>21</b> [15.66]			185 [700] 22.1 [16.48]	180 [681] 17.8 [13.27]	

### **3600 SERIES** 90° *PORTS*



### **4600 SERIES** Thru Ports 180°



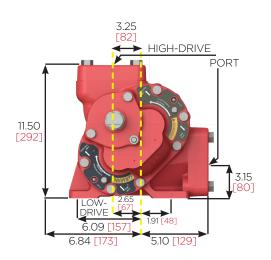
### **3600 SERIES** 90° *PORTS*

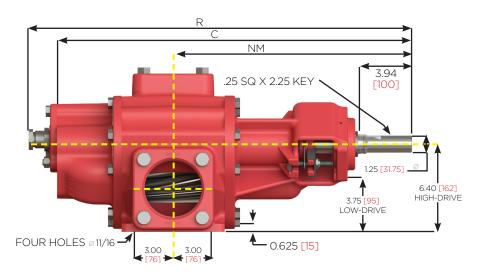
IN [mm]		3600 SERIES	BV	С	D HIGH	Е	F	G	H HOLE DIAMETER	К	N	NM	0	Р	R	U	V	w	х	KEY	PORTS
		H, HRV & HBV (SPEC G)	20.57	15.97							2.58		10.75 [273]	3.62 [91]	19.57						2 NPT TAPPED
ß	11	H, HFRV & HFBV (SPEC G)	[522]	[405]							[65]	10.34	11.54 [293]	4.3 [109]	[497]		4				2 NPT FLANGE
OUTBOARD BEARING	17	H, HRV & HBV (SPEC G)	21.33	16.72	6.44 [163]		2.75 [69]	0.75 [19]	0.56 [14]	5 [127]	1.83	[262]	10.75 [273]	3.62 [91]	20.33	1.06 [26.9]	[101]			.25 SQ. x 1.50	2 NPT TAPPED
ARD B	17	H, HFRV & HFBV (SPEC G)	[542]	[424]		0.88					[46]		11.54 [293]	4.3 [109]	[516]			/	N1/A		2 NPT FLANGE
TBO/	22	H, HFRV & HFBV (SPEC G)	23.19 [589]	18.59 [472]		[22]					2.2 [55]	11.46 [291]	12.16 [308]	6.41 [162]	22.19 [563]		4.41 [112]	N/A	N/A		3 NPT FLANGE
NO ON	75	H & HRV		19.53							2.15	11.96	15.63 [397]	6.88 [175]	23.04		6				3 NPT TAPPED
z	35	H & HFRV	N/A	[496]	9.25 [234]		5.19 [131]	1.5 [38]	0.69 [17]	9.25 [234]	[54]	[303]	16.66 [423]	7.91 [200]	[585]	1.437 [36.5]	[152]			.38 SQ x 1.62	3 NPT FLANGE
	58	H & HFRV (SPEC G)		22.51 [571]							2.29 [58]	13.52 [343]	17.35 [441]	8.1 [205]	26.02 [660]		6.28 [159]				4 NPT FLANGE
	11	HB, HBRV & HBBV	23.92	19.32				0.75 [19]			3.45		10.75 [273]	3.62 [91]	22.92						2 NPT TAPPED
S N		HBF, HBFRV & HBFBV	[608]	[490]				0.62 [15]			[87]	13.69	11.54 [293]	4.3 [109]	[582]		4				2 NPT FLANGE
BEARING	17	HB, HBRV & HBBV	24.67	20.07	6.44 [163]		2.75 [69]		0.56 [14]	<b>5</b> [127]		[347]	10.75 [273]	3.62 [91]	23.67	1 [25.4]	[101]				2 NPT TAPPED
		HBF, HBFRV & HBFBV	[627]	[509]		0.88		0.75 [19]			<b>2.7</b> [68]		11.54 [293]	4.3 [109]	[601]			N/A	N/A	.25 SQ x 1.50	2 NPT FLANGE
OUTBOARD	22	HBF, HBFRV & HBFBV	26.17 [665]	21.57 [547]		[22]						14.4 [366]	12.16 [308]	6.41 [162]	25.17 [639]		4.41 [112]	IV/A	IN/A		3 NPT FLANGE
10 E	35	HB & HBRV		23.69								16.12	15.63 [397]	6.88 [174]	27.2		6				3 NPT TAPPED
WITH	33	HBF & HBFRV	N/A	[601]	9.25 [234]		5.19 [131]	1.5 [38]	0.69 [17]	9.25 [234]	3.25 [82]	[409]	16.66 [423]	7.91 [200]	[690]	1.25 [31.75]	[152]				3 NPT FLANGE
	58	HBF & HBFRV		26.53 [673]								17.54 [445]	17.35 [440]	8.1 [205]	30.04 [763]		6.28 [159]			.38 SQ x 2.25	4 NPT FLANGE
	11	GHB, GHBRV & GHBBV	25.07	20.47				0.75 [19]				14.83	10.75 [273]	3.62 [91]	24.07						2 NPT TAPPED
I N		GHBF, GHBFRV & GHBFBV	[637]	[519]				0.62 [15]				[376]	11.54 [293]	4.3 [109]	[611]		4				2 NPT FLANGE
NOIL	17	GHB, GHBRV & GHBBV	26.57	21.97	6.44 [163]		2.75 [69]		0.56 [14]	5 [127]	1.74 [44]	15.58	10.75 [273]	3.62 [91]	25.57	1 [25.4]	[101]	3.523 [89]	10.24 [260]		2 NPT TAPPED
EDUC	17	GHBF, GHBFRV & GHBFBV	[675]	[558]		0.88		0.75 [19]				[395]	11.54 [293]	4.3 [109]	[649]					25 50 4150	2 NPT FLANGE
AR RE	22	GHBF, GHBFRV & GHBFBV	28.07 [713]	23.47 [596]		[22]						16.33 [414]	12.16 [308]	6.41 [162]	27.07 [687]		4.41 [112]			.25 SQ x 1.50	3 NPT FLANGE
WITH GEAR REDUCTION UNIT	35	GHB & GHBRV		25.88								18.31	15.63 [397]	6.88 [174]	29.39		6				3 NPT TAPPED
W	33	GHBF & GHBFRV	N/A	[657]	9.25 [234]		5.19 [131]	1.5 [38]	0.69 [17]	9.25 [234]	2.29 [58]	[465]	16.66 [423]	7.91 [200]	[746]	1.125 [28.58]	[152]	4.189 [106]	11.25 [285]		3 NPT FLANGE
	58	GHBF & GHBFRV		28.72 [729]								19.73 [501]	17.35 [440]	8.1 [205]	32.23 [818]		6.28 [159]				4 NPT FLANGE

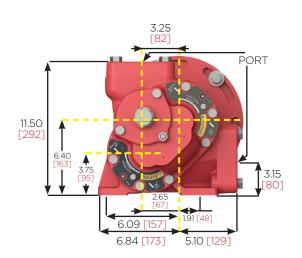
#### **4600 SERIES** Thru Ports 180°

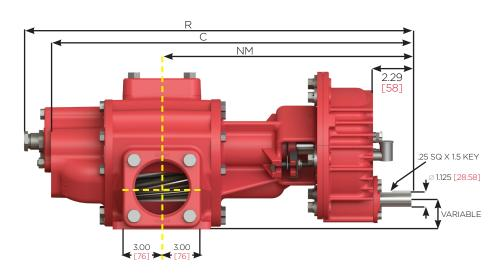
IN		JOO SER			II U I					н																
[mm]		4600 SERIES	BV	С	HIGH	LOW	E	F	G	HOLE DIAMETER	K	N	NM	0	P	R	U	V	W	X	KEY	PORTS				
SING	11	HF, HFRV & HFBV (SPEC G)	20.57 [522]	15.97 [405]					0.62 [15]			2.58 [65]	10.34		4.17 [105]	19.57 [497]						2 NPT TAPPED				
NO OUTBOARD BEARING	17	HF, HFRV & HFBV (SPEC G)	21.33 [542]	16.72 [424]	6.44 [163]	3.56 [90]	0.88	2.75 [69]	0.75	0.56 [14]	5 [127]	1.83 [46]	[262]	9.44 [239]	4.41 [112]	20.33 [516]	1.06 [26]	N/A	N/A	N/A	.25 SQ. x 1.50	3 NPT FLANGE				
ООТВОА	22	HF, HFRV & HFBV (SPEC G)	23.19 [589]	18.59 [472]			[22]		[19]			2.2 [55]	11.46 [291]		4.85 [123]	22.19 [563]		170	IVA	170		4 NPT FLANGE				
O Z	58	HF & HFRV (SPEC G)	N/A	22.51 [571]	9.25 [234]	5 [127]		5.19 [131]	1.5 [38]	0.69 [17]	9.25 [234]	2.29 [58]	13.52 [343]	9.25 [234]	8.1 [205]	26.02 [660]	1.44 [36]				.38 SQ x 1.62	4 NPT PLANGE				
(1)	11	HBF, HBFRV & HBFBV	23.92 [608]	19.32 [490]					0.62 [15]			3.8 [96]	13.69		4.17 [105]	22.92 [582]						2 NPT TAPPED				
BEARING	17	HBF, HBFRV, HBFBV	24.67 [627]	20.07 [509]	6.44 [163]	3.56 [90]	0.88	2.75 [69]	0.75	0.56 [14]	5 [127]	3.05	[347]	5 [127]	4.41 [112]	23.67 [601]	1 [25]				.25 SQ x 1.50	3 NPT FLANGE				
BOARD	22	HBF, HBFRV, HBFBV	26.17 [665]	21.57 [547]					[19]			[77]	14.44 [366]		4.85 [123]	25.17 [639]		N/A	N/A	N/A		4 NPT FLANGE				
WITH OUTBOARD BEARING	48	HBF, HBFRV, HBF, V	31.95 [812]	27.02 [686]	8.25 [210]	4.50 [114]	1.81 [46]	2.19 [56]	1.5	1/2-13 UNC	6.63 [168]	3.94 [100]	17.38 [441]	11.81 [300]	5.56 [141]	27.93 [709]	1.25					4 NFT FLANGE				
>	58	HBF & HBFRV	N/A	26.53 [673]	9.25 [234]	5 [127]	0.88	5.19 [131]	[38]	0.69 [17]	9.25 [234]	3.25 [82]	17.54 [445]	9.25 [234]	<b>8.1</b> [205]	30.04 [763]	[32]				.25 SQ x 1.62	2 NPT TAPPED				
	11	GHBF, GHBFRV & GHBFBV	25.07 [637]	20.47 [519]					0.62 [15]				14.83 [376]			24.07 [611]						2 NPT TAPPED				
FINO NO	17	GHBF, GHBFRV & GHBFBV	26.57 [675]	21.97 [558]	6.44 [163]	3.56 [90]	0.88	2.75 [69]	0.75	0.56 [14]	5 [127]	1.74 [44]	15.58 [395]	5 [127]	4.3 [109]	25.57 [649]	1 [25]		3.523 [89]	10.24 [260]	.25 SQ x 1.50	3 NPT FLANGE				
WITH REDUCTION UNIT	22	GHBF, GHBFRV & GHBFBV	28.07 [713]	23.47 [596]					[19]				16.33 [414]			27.07 [687]		N/A								
WITH	48	GHBF, GHBFRV & GHBF	<b>33.57</b> [853]	28.63 [727]	8.25 [210]	4.50 [114]	1.81 [46]	2.19 [56]	1.5	1/2-13 UNC	6.63 [168]	2.29 [58]	19.00 [482]	13.88 [352]	5.56 [141]	29.55 [751]	1.12 [29]		4.189	11.25		4 NPT FLANGE				
	58	GHBF & GHBFRV	N/A	28.72 [729]	9.25 [234]	5 [127]	0.88 [22]	5.19 [131]	[38]	0.69 [17]	9.25 [234]	2.29 [58]	19.73 [501]	9.25 [234]	8.1 [205]	[751] [29] 32.23 1.25 [818] [32]					1.23 1.25		[106]	[285]	.25 SQ x 2.25	

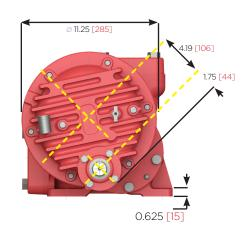
### **3600 SERIES** Angled Gears











				1	1	1	
IN [mm]	,	3600 SERIES ANGLED GEARS	BV	С	NM	R	PORT
ARD 3	32		25.42 [646]	<b>20.48</b> [520]	12.25 [311]	21.40 [544]	3 NPT FLANGE
NO OUTBOARD BEARING	43	HF, HFRV, & HFBV	27.04 [687]	22.10 [561]	13.07 [332]	23.02 [585]	3 NPT FLANGE
0 2	48		28.23 [717]	23.19 [589]	13.66 [347]	24.21 [615]	4 NPT FLANGE
ARD	32		28.60 [726]	23.67 [601]	<b>15.44</b> [392]	<b>24.58</b> [624]	3 NPT FLANGE
WITH OUTBOARD BEARING	43	HBF, HBFRV, & HBFBV	<b>30.26</b> [769]	<b>25.52</b> [643]	16.29 [414]	26.24 [666]	3 NPT FLANGE
¥ I	48		<b>31.95</b> [812]	27.02 [686]	17.38 [441]	<b>27.93</b> [709]	4 NPT FLANGE
.R UNIT	32		<b>30.76</b> [781]	<b>25.82</b> [656]	17.59 [447]	<b>26.74</b> [679]	3 NPT FLANGE
WITH GEAR REDUCTION UNIT	43	GHBF, GHBFRV, & GHBFBV	<b>32.37</b> [822]	<b>27.43</b> [697]	18.40 [467]	<b>28.35</b> [720]	3 NPT FLANGE
REDI	48		<b>33.57</b> [853]	28.63 [727]	19.00 [482]	29.55 [751]	4 NPT FLANGE


## DIRECTION OF ROTATION


Rotation direction is determined when facing the drive shaft. Pumps can be built to meet your installation requirements. If the pump build is not specified, it will be shipped in the standard "W" configuration. Once in the field, if you need to change the configuration, it can be done easily by disassembling the pump and rebuilding it to your desired arrangement. No new parts are needed.







#### **3600 SERIES** 90° WITH *HIGH DRIVE*













#### 3600 SERIES 90° WITH LOW DRIVE













#### 4600 SERIES 180° WITH HIGH DRIVE

#### 4600 SERIES 180° WITH LOW DRIVE











#### **THE LEADING FORCE** behind liquids™ since 1857

**Roper Pump Company** is a global supplier of high quality positive displacement pumps, designed to handle a broad range of industrial applications.

In addition to helical gear pumps and progressing cavity pumps, we design and develop numerous custom pumps for customers with unique and demanding applications.

From a small pump company founded in 1857, Roper Pump Company has grown into a technological leader. With a large installed base, we have both the knowledge and experience to help you solve your most challenging pumping problems...and our strong global distribution network ensures that your needs are met on time, every time.



#### **Industrial**

Roper Pump Company's rugged and dependable range of positive displacement pumps provides versatile pumping solutions for even the most challenging industrial applications.



#### **Transport**

With over a century of experience in liquid cargo transfer, Roper Pump Company has always been trusted to load and unload your tankers quickly and safely.



#### Power Gen.

For reliable operation of engines, compressors and turbines, thousands of customers depend on Roper Pump Company fuel pumps, lube pumps and liquid fuel flow dividers.

#### **Roper Pump Company**

PO Box 269 Commerce, GA 30529 USA

Office: (706) 335-5551 Fax: (706) 335-5490

sales@roperpumps.com www.roperpumps.com Copyright © 2023 by Roper Pump Co.

Roper Pumps® and DuraTorque® are registered trademarks of Roper Pump Company.

THE LEADING FORCE behind liquids™ is a trademark of Roper Pump Company

DOC# PB-3600-2018

#### DISCLAIMER

The information contained within this brochure and the functions offered is intended to provide information about products available for purchase from Roper Pump Company. All reasonable efforts have been made to ensure the accuracy of the information. Under no circumstances shall Roper Pump Company be liable to any party for any damage, whether direct, indirect, special or other consequential damages, for any use of, reference to or reliance on this brochure or its contents – including, but not limited to – any errors or unexpected un-fulfillment of shipments, any loss of profits, or business interruption. Roper Pump Company reserves the right to make changes to the brochure and the product functions at any time without notice.